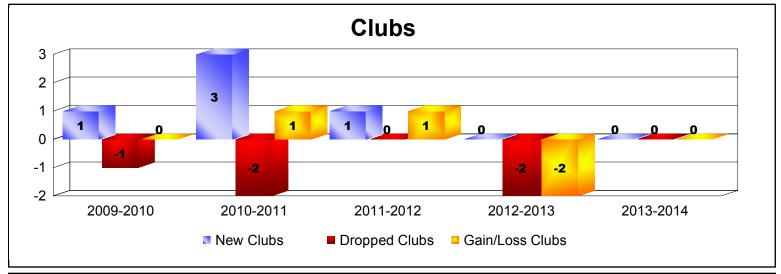
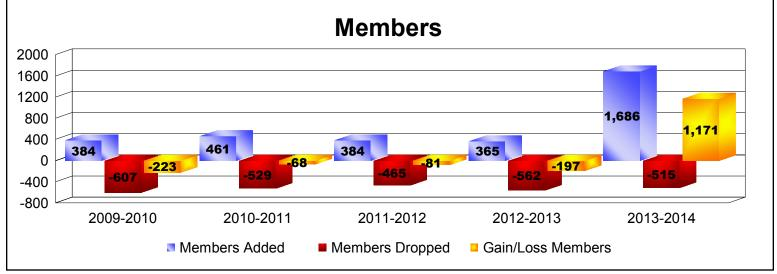
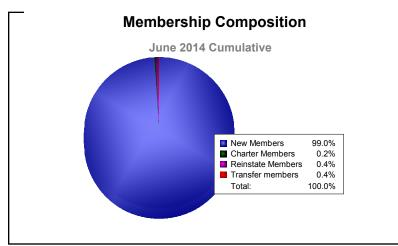
District 334 A

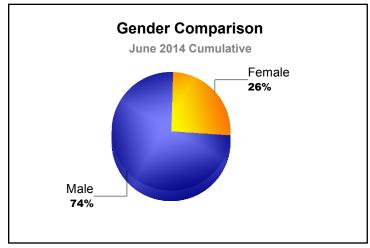
As of June 2014 Cumulative

Year	New Clubs	Dropped Clubs	Gain/ Loss Clubs	New Members	Charter Members	Reinstate Members	Transfer Members	Total Member Added	Total Members Dropped	Gain/ Loss Members
2009-2010	1	-1	0	331	42	2	9	384	-607	-223
2010-2011	3	-2	1	349	76	2	34	461	-529	-68
2011-2012	1	0	1	343	28	5	8	384	-465	-81
2012-2013	0	-2	-2	355	0	5	5	365	-562	-197
2013-2014	0	0	0	1669	4	7	6	1686	-515	1171
Average	1	-1	0	609	30	4	12	656	-536	120









MBR0065 Page 1 of 1 9/2/2014 12:30:41PM